Finance Department

MEMORANDUM

- TO:Brent Johnson, Assembly PresidentMembers of the Kenai Peninsula Borough Assembly
- THRU: Charlie Pierce, Borough Mayor Charlie Brandi Harbaugh, Finance Director 84

FROM: Chad Friedersdorff, Financial Planning Manager (

- DATE: January 4, 2022
- RE: Investment Report quarter ended 09/30/21

Attached is the Quarterly Investment Report of the Kenai Peninsula Borough for the quarter ending September 30, 2021.

| Portfolio Statistics | Quarter Ended 6/30/2021 | Quarter Ended 9/30/2021 |
|---------------------------|-------------------------|-------------------------|
| Average Daily Balance | \$249,823,083 | \$255,070,698 |
| Earned Interest Yield | 0.774% | 0.674% |
| Duration in Years | 1.99 | 1.94 |
| Book Value | \$249,132,285 | \$277,478,349 |
| Market Value | \$249,627,515 | \$277,365,922 |
| Percent % of Market Value | 99.80% | 100.04% |

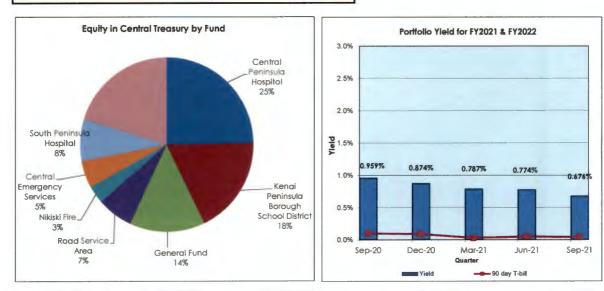
| Investment Description | Yield quarter ending 6/30/2021 | Yield quarter ending 9/30/2021 | Market Value quarter ending 9/30/2021 |
|---------------------------|--------------------------------------|--------------------------------------|---|
| Cash and Cash Equivalents | 0.15% | 0.15% | \$83,437,650 |
| AMLIP | 0.01% | 0.01% | 5,550,900 |
| U.S. Treasury Securities | 0.44% | 0.42% | 38,241,639 |
| US Agencies | 1.28% | 1.36% | 63,039,785 |
| Corporate Bonds | 1.47% | 1.17% | 44,342,953 |
| Municipal Bonds | 1.51% | 1.40% | 26,463,182 |
| Money Market Mutual Funds | 0.01% | 0.01% | 15,372,926 |
| Special Assessments | 5.47% | 5.46% | 916,887 |
| Total | | | \$277,365,922 |

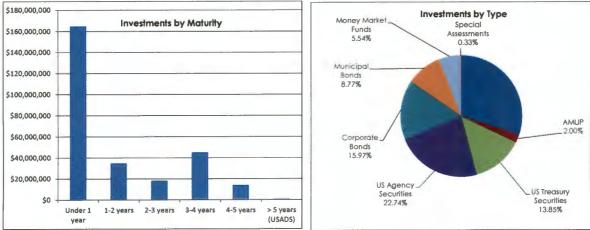
| Major Categories: | Percentage of Portfolio | Book Value quarter ending 9/30/2021 |
|---|----------------------------|---|
| Bond related funds | 4.37% | \$12,146,156 |
| CARES Advance funding | 0.15% | 435,815 |
| Hospital plant/equipment replacement funds (PERF)- unobligated | 22.48% | 62,373,078 |
| School District | 18.11% | 50,263,144 |
| Capital Project fund restrictions | 17.61% | 48,852,589 |
| Special Revenue funds restrictions | 20.98% | 58,206,400 |
| Internal Service/Agency fund restrictions | 5.54% | 15,359,104 |
| General Fund | 10.76% | 29,842,063 |
| Total | 100.00% | \$277,478,349 |

.

INVESTMENT PORTFOLIO September 30, 2021

| | Par Value | Purchase Price | Fair Value 09/30/2021 |
|--|-----------------------|----------------|--------------------------|
| Investments by Borough Finance Director | | | |
| CORPORATE | 13,745,000.00 | 14,039,119.00 | 13,926,135.94 |
| COMMERCIAL PAPER | 0.00 | 0.00 | 0.00 |
| MUNICIPAL | 2,000,000.00 | 2,000,000.00 | 2,000,080.00 |
| AGENCY | 18,500,000.00 | 18,879,231.78 | 18,657,990.00 |
| US TREASURY | 23,500,000.00 | 23,834,387.22 | 23,593,625.00 |
| Total Investment by Borough Finance Director: | 57,745,000.00 | 58,752,738.00 | 58,177,830.94 |
| Investment with External manager: | | | |
| CORPORATE | 29,562,000.00 | 30,276,452.91 | 30,416,816.99 |
| MUNICIPAL | 23,785,000.00 | 24,369,488.50 | 24,463,101.65 |
| AGENCY | 44,061,411.32 | 44,213,987.09 | 44,381,794.48 |
| US TREASURY | 14,600,000.00 | 14,587,318.45 | 14,648,014.00 |
| Total Security Investment with External manager: | 112,008,411.32 | 113,447,246.95 | 113,909,727.12 |
| TOTAL SECURITY INVESTMENTS | 169,753,411.32 | 172,199,984.95 | 172,087,558.06 |
| CASH & CASH EQUIVALENTS | 104.361,477.01 | 104,361,477.01 | 104,361,477.01 |
| SPECIAL ASSESSMENTS | 916,887.42 | 916,887.42 | 916,887.42 |
| TOTAL PORTFOLIO | 275,031,775.75 | 277,478,349.38 | 277,365,922.49 |
| Security Portfolio - Purchase Price | \$ 172,199,984,95 | | |
| | · ··· 2////// ··· ··· | | |
| Security Portfolio - Fair Value 09/30/21 | 172,087,558.06 | | |
| Fair Value Adjustment -09/30/21 | (112,426.89) | | |
| Fair Value Adjustment - 6/30/21 | 495,230.15 | | |
| Change in Fair Value FY2022 | \$ (607,657.04) | | |





° 2.

KENAI PENINSULA BOROUGH - LAND TRUST INVESTMENT FUND

Account Statement - Period Ending July 31, 2021

ACCOUNT ACTIVITY

| Portfolio Value on 06-30-21 | 7,794,134 |
|-----------------------------|-----------|
| Contributions | 0 |
| Withdrawals | -974 |
| Change in Market Value | 60,546 |
| Interest | 4 |
| Dividends | 9,863 |
| Portfolio Value on 07-31-21 | 7,863,571 |

MANAGEMENT TEAM

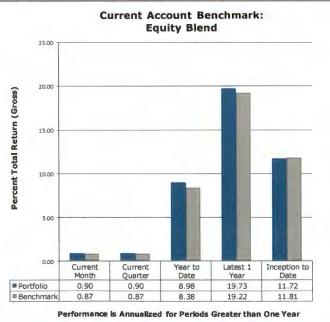
| Client Relationship Manager: | Blake Phillips, CFA® Blake@apcm.net |
|------------------------------|--|
| Your Portfolio Manager: | Brandy Niclai, CFA® |
| Contact Phone Number: | 907/272-7575 |

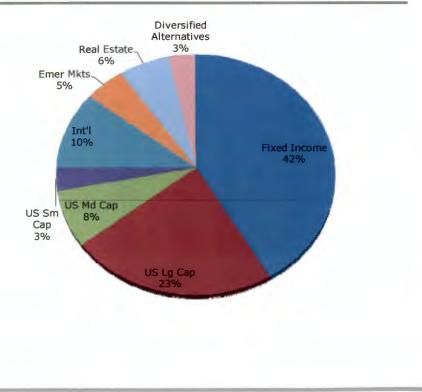
ALASKA PERMANENT CAPITAL MANAGEMENT

Registered Investment Adviser

PORTFOLIO COMPOSITION







* *

KENAI PENINSULA BOROUGH - LAND TRUST INVESTMENT FUND

Account Statement - Period Ending August 31, 2021

ACCOUNT ACTIVITY

| Portfolio Value on 07-31-21 | 7,863,571 |
|-----------------------------|-----------|
| Contributions | 0 |
| Withdrawals | -983 |
| Change in Market Value | 88,069 |
| Interest | 4 |
| Dividends | 2,921 |
| Portfolio Value on 08-31-21 | 7,953,582 |

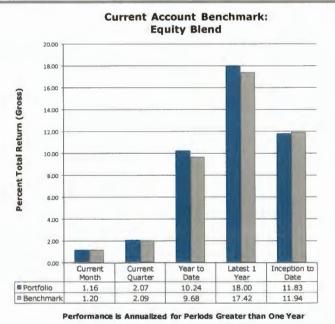


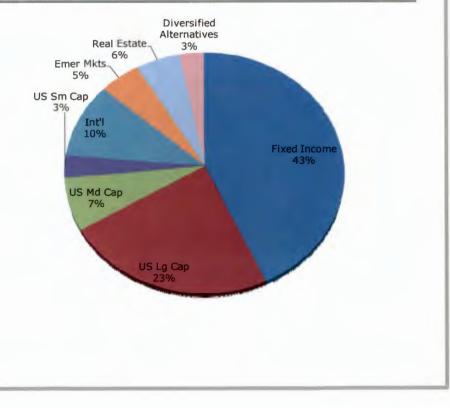
MANAGEMENT TEAM

| Client Relationship Manager: | Blake Phillips, CFA® Blake@apcm.net |
|------------------------------|--|
| Your Portfolio Manager: | Brandy Niclai, CFA® |
| Contact Phone Number: | 907/272-7575 |

PORTFOLIO COMPOSITION

INVESTMENT PERFORMANCE





' ,**i**

KENAI PENINSULA BOROUGH - LAND TRUST INVESTMENT FUND

Account Statement - Period Ending September 30, 2021

ACCOUNT ACTIVITY

| Portfolio Value on 08-31-21 | 7,953,582 |
|-----------------------------|-----------|
| Contributions | 0 |
| Withdrawals | -994 |
| Change in Market Value | -203,848 |
| Interest | 4 |
| Dividends | 15,003 |
| Portfolio Value on 09-30-21 | 7,763,747 |

*** * *

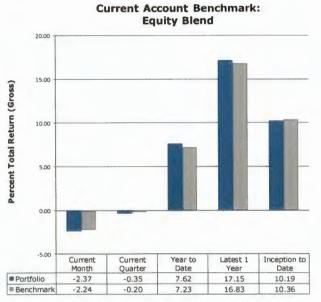


MANAGEMENT TEAM

| Client Relationship Manager: | Blake Phillips, CFA [®] Blake@apcm.net |
|------------------------------|--|
| Your Portfolio Manager: | Brandy Niclai, CFA® |
| Contact Phone Number: | 907/272-7575 |

PORTFOLIO COMPOSITION

INVESTMENT PERFORMANCE



Performance is Annualized for Periods Greater than One Year

