Kenai Peninsula Borough Finance Department

MEMORANDUM

TO: Brent Johnson, Assembly President

Members of the Kenai Peninsula Borough Assembly

THRU: Peter A. Micciche, Borough Mayor

Brandi Harbaugh, Finance Director

FROM: Chad Friedersdorff, Financial Planning Manager

DATE: August 24, 2023

RE: Investment Report quarter ended 6/30/23

Attached is the Quarterly Investment Report of the Kenai Peninsula Borough for the quarter ending June 30, 2023.

Portfolio Statistics	Quarter Ended 3/31/2023	Quarter Ended 6/30/2023
Average Daily Balance	\$354,005,531	\$360,631,203
Earned Interest Yield	2.908%	3.191%
Duration in Years	1.79	1.81
Book Value	\$372,420,684	\$356,546,296
Market Value	\$364,355,019	\$348,022,274
Percent % of Market Value	102.21%	102.45%

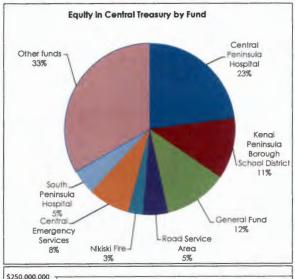
Investment Description	Yield Quarter Ended 3/31/2023	Yield Quarter Ended 6/30/2023	Market Value Quarter Ended 6/30/2023
Cash and Cash Equivalents	3.37%	3.74%	\$34,130,325
AMLIP	4.55%	4.90%	59,511,496
U.S. Treasury Securities	1.93%	2.48%	55,276,025
US Agencies	2.86%	3.13%	115,369,815
Corporate Bonds	2.70%	3.32%	48,187,138
Municipal Bonds	1.68%	1.68%	27,446,689
Money Market Mutual Funds	4.65%	4.96%	6,001,071
Special Assessments	5.45%	5.46%	408,902
CDs	0.39%	0.38%	731,273
Commercial Paper	4.81%	5.85%	959,540
Total			\$348,022,274

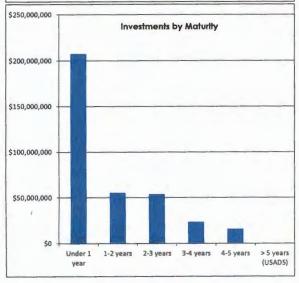
Major Categories:	Percentage of Portfolio	Book Value quarter ending 6/30/2023
Bond related funds	17.28%	\$61,618,829
Hospital service area funds & plant/equipment replacement funds (PREF)	19.33%	68,910,780
School District	11.46%	40,868,720
Capital Project fund restrictions	14.20%	50,637,650
Special Revenue funds restrictions	14.65%	52,221,875
Internal Service/Agency fund restrictions	5.32%	18,959,825
General Fund	17.76%	63,328,617
Total	100.00%	\$356,546,296

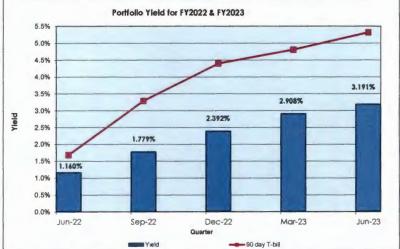
INVESTMENT PORTFOLIO June 30, 2023

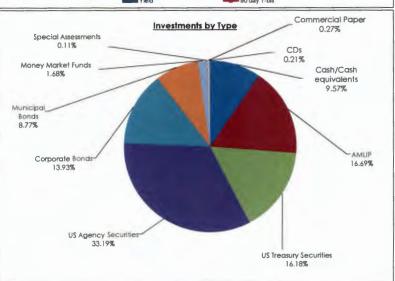
	Par Value	Purchase Price	Fair Value 6/30/2023
Investments by Borough Finance Director			
CORPORATE	19,000,000	19,020,067	18,696,050
CDs	738,000	738,000	731,273
COMMERCIAL PAPER	1,000,000	946,034	959,540
MUNICIPAL	7,125,000	6,945,658	6,944,010
AGENCY	77,750,000	77,111,579	76,770,898
US TREASURY	26,000,000	25,904,524	25,475,810
Total Investment by Borough Finance Director.	131,613,000	130,665,861	129,577,580
Investment with External Manager:			
CORPORATE	30,487,000	30,638,857.80	29,491,088.34
MUNICIPAL	21,646,176	22,168,907.47	20,502,678.98
AGENCY	41,345,888	41,231,717.73	38,598,917.83
US TREASURY	33,500,000	31,789,157.98	29,800,215.00
Total Security Investment with External Manager:	126,979,064	125,828,641	118,392,900
TOTAL SECURITY INVESTMENTS	258,592,064	256,494,502	247,970,481
CASH & CASH EQUIVALENTS	99.642.892	99.642,892	99,642,892
SPECIAL ASSESSMENTS	408,902	408,902	408,902
TOTAL PORTFOLIO	358,643,858	356,546,296	348,022,274

Security Portfolio - Purchase Price	\$	257,028,719.25
Security Portfolio - Fair Value 6/30/23	_	248,504,697.50
Fair Value Adjustment -6/30/23		(8,524,021.75)
Fair Value Adjustment - 6/30/22		(8,511,074.28)
Change in Fair Value FY2023	\$	(12,947.47)









KENAI PENINSULA BOROUGH - LAND TRUST INVESTMENT FUND

Account Statement - Period Ending April 30, 2023



ACCOUNT ACTIVITY

Portfolio Value on 03-31-23	12,568,613
Contributions	84
Withdrawals	-1,571
Change in Market Value	58,765
Interest	547
Dividends	9,894

12,636,331

INVESTMENT PERFORMANCE

Portfolio Value on 04-30-23

Current Account Benchmark: Equity Blend 6.00 5.00 4.00 3.00 2.00 1.00 Year to Latest 1 Date Year Month Quarter ■ Portfolio 0.55 4.32 4.77 ■ Benchmark 0.63 4.68 4.93

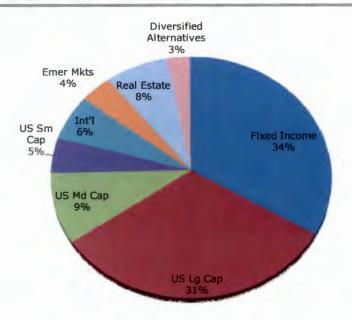
Performance is Annualized for Periods Greater than One Year

MANAGEMENT TEAM

Client Relationship Manager:	Blake@apcm.net
Your Portfolio Manager:	Brandy Niclai, CFA®

Contact Phone Number: 907/272-7575

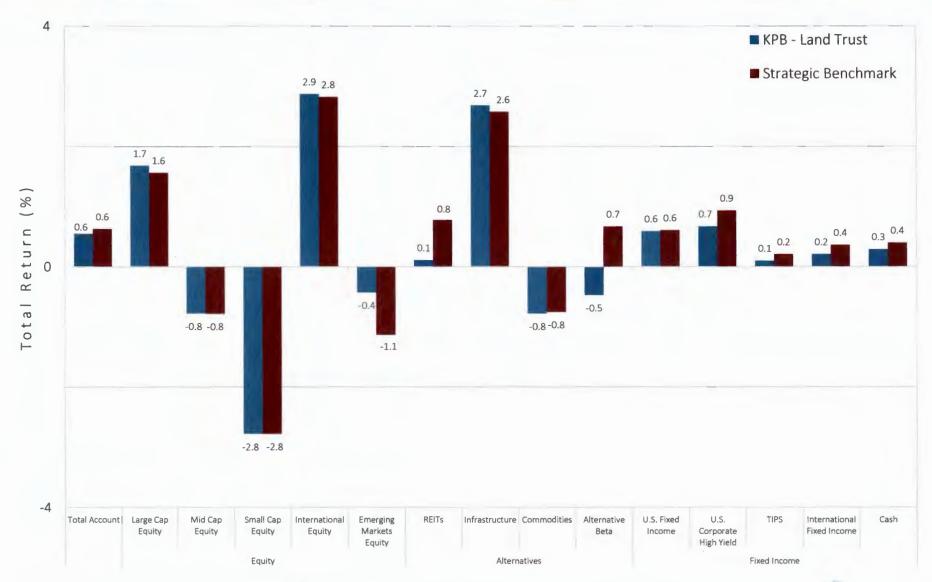
PORTFOLIO COMPOSITION



PORTFOLIO REVIEW

Asset Class Performance April 2023

Kenai Peninsula Borough Land Trust Investment Fund



Performance is gross of management fees and net of internal fund fees.



KENAI PENINSULA BOROUGH - LAND TRUST INVESTMENT FUND



Account Statement - Period Ending May 31, 2023

ACCOUNT ACTIVITY

Portfolio Value on 04-30-23	12,636,331
Contributions	0
Withdrawals	0
Change in Market Value	-213,531
Interest	673
Dividends	9,724
Portfolio Value on 05-31-23	12,433,198

Current Account Benchmark:

INVESTMENT PERFORMANCE

® Benchmark

-1.47

Equity Blend 5.00 4.00 Percent Total Return (Gross) 3.00 2.00 1.00 0.00 -2.00 Inception to Current Current Year to Latest 1 Month Quarter Date Year Date ■ Portfolio 2.64 -1.23 4.23 -1.61 -1.07

3.14 Performance is Annualized for Periods Greater than One Year

-0.76

4.43

-0.85

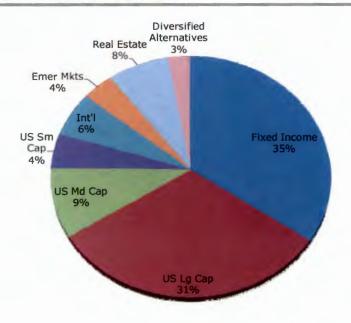
MANAGEMENT TEAM

Client Relationship Manager:	Blake Phillips, CFA® Blake@apcm.net
Vous Postfolio Managari	Drandy Nielai CEA®

Your Portfolio Manager: Brandy Niclai, CFA®

Contact Phone Number: 907/272-7575

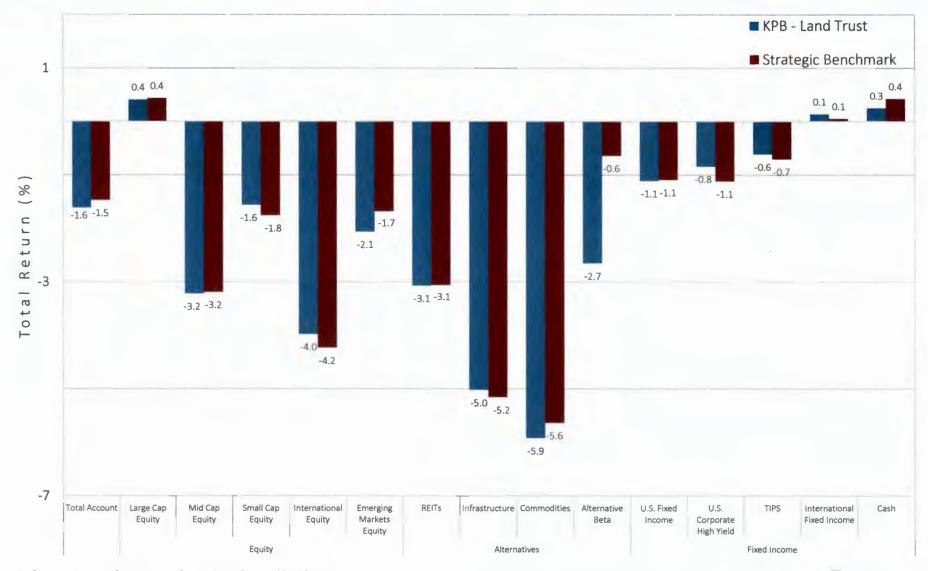
PORTFOLIO COMPOSITION



PORTFOLIO REVIEW

Asset Class Performance May 2023

Kenai Peninsula Borough Land Trust Investment Fund



Performance is gross of management fees and net of internal fund fees.



KENAI PENINSULA BOROUGH - LAND TRUST INVESTMENT FUND

Account Statement - Period Ending June 30, 2023



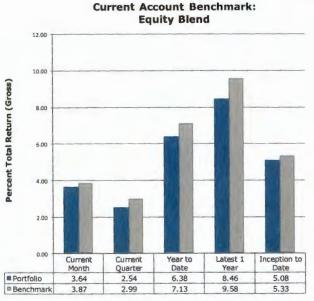
ACCOUNT ACTIVITY

Portfolio Value on 05-31-23	12,433,198
Contributions	158
Withdrawals	-3,213
Change in Market Value	395,064
Interest	1,211
Dividends	56,731

Portfolio Value on 06-30-23

12,883,150

INVESTMENT PERFORMANCE



Performance is Annualized for Periods Greater than One Year

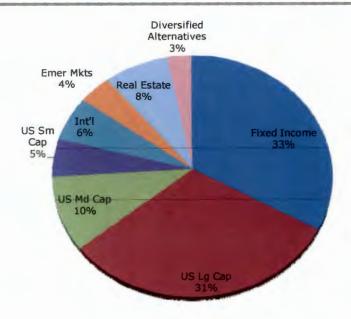
MANAGEMENT TEAM

Client Relationship Manager: Blake Phillips, CFA®
Blake@apcm.net

Your Portfolio Manager: Brandy Niclai, CFA®

Contact Phone Number: 907/272-7575

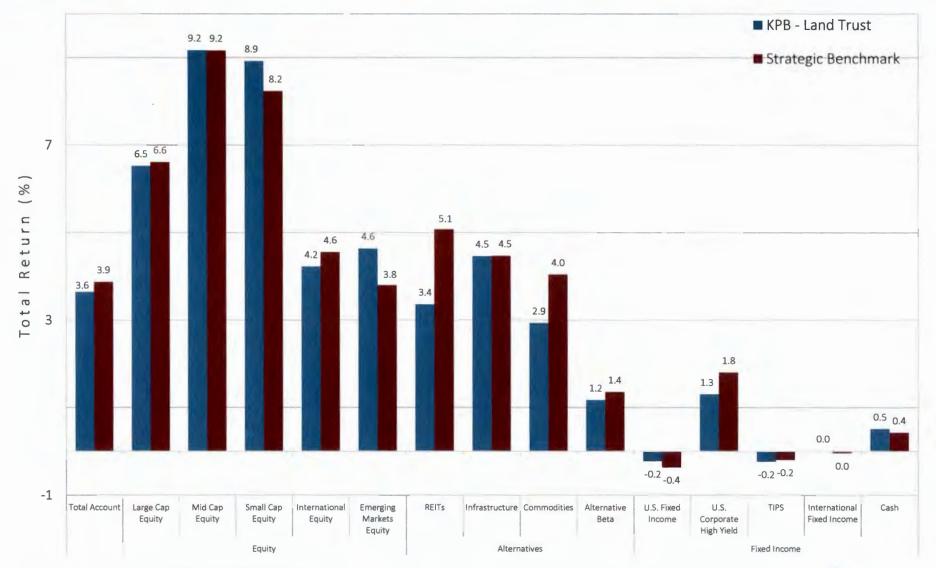
PORTFOLIO COMPOSITION



PORTFOLIO REVIEW

Asset Class Performance June 2023

Kenai Peninsula Borough Land Trust Investment Fund



Performance is gross of management fees and net of internal fund fees.

