

# CPGH, Inc. Quarterly Report

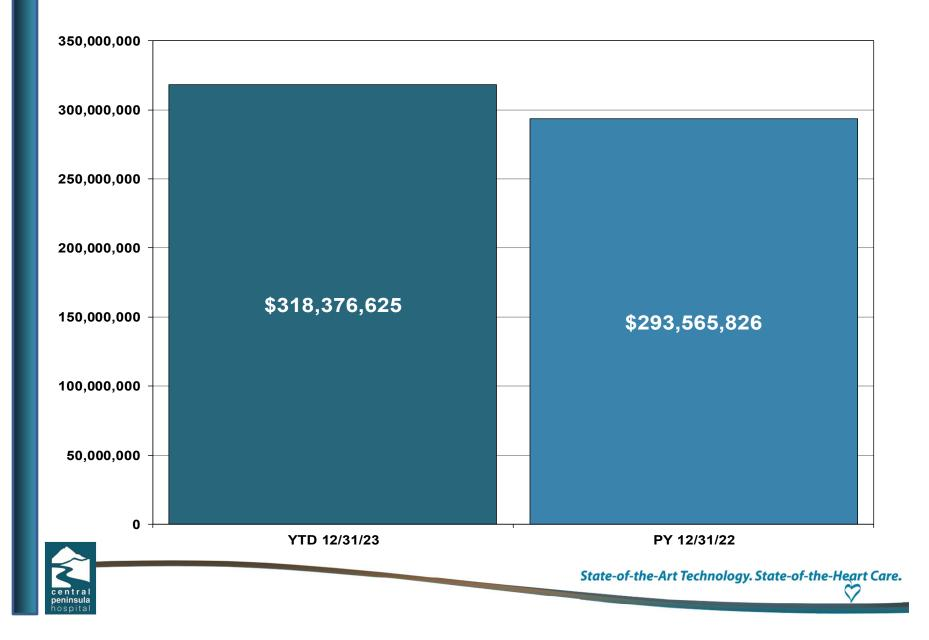
## Prepared for The Kenai Peninsula Borough Assembly and Administration February 27, 2024

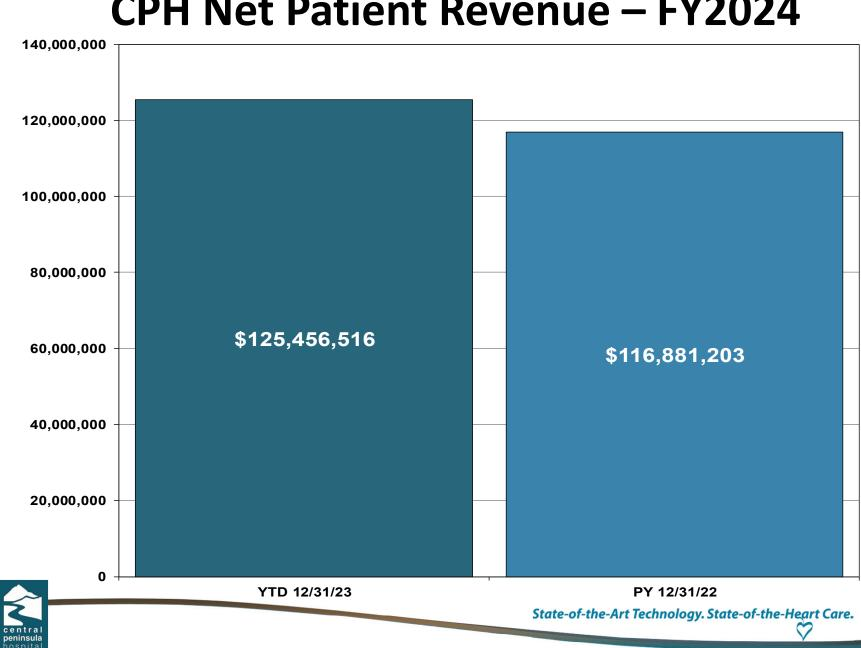
## **Presentation Agenda**

- Finance Report (Unaudited-Draft) as of December 31, 2023
- Charity Care (Community Benefit Program) and Bad Debt FY24
- PREF Update
- Statistical Review FYTD24
- Expanding Access

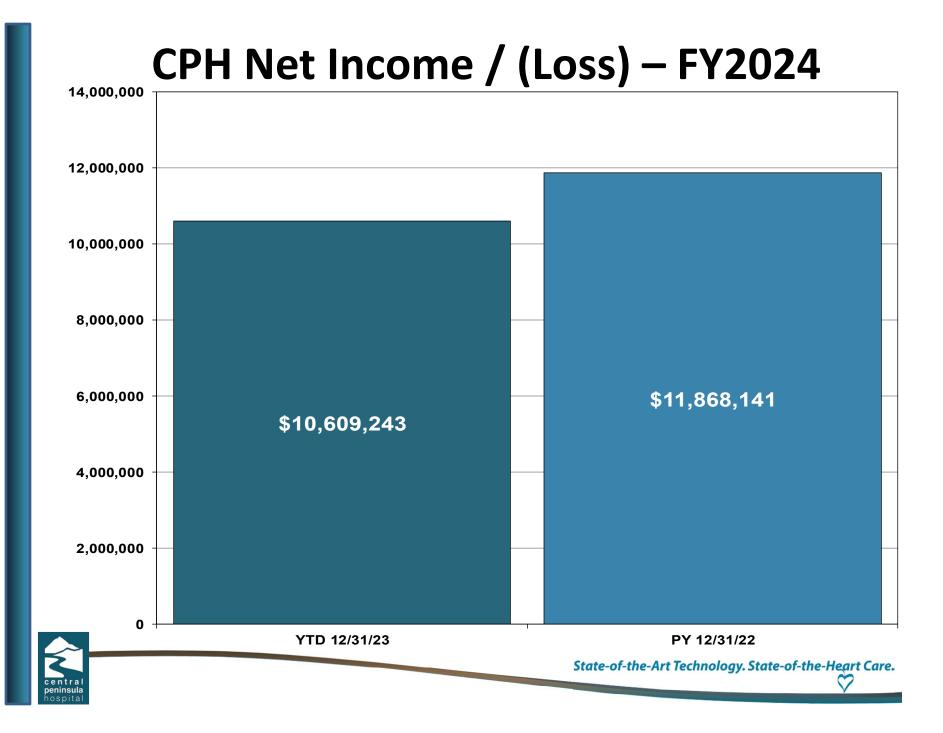


## **CPH Gross Patient Revenue – FY2024**

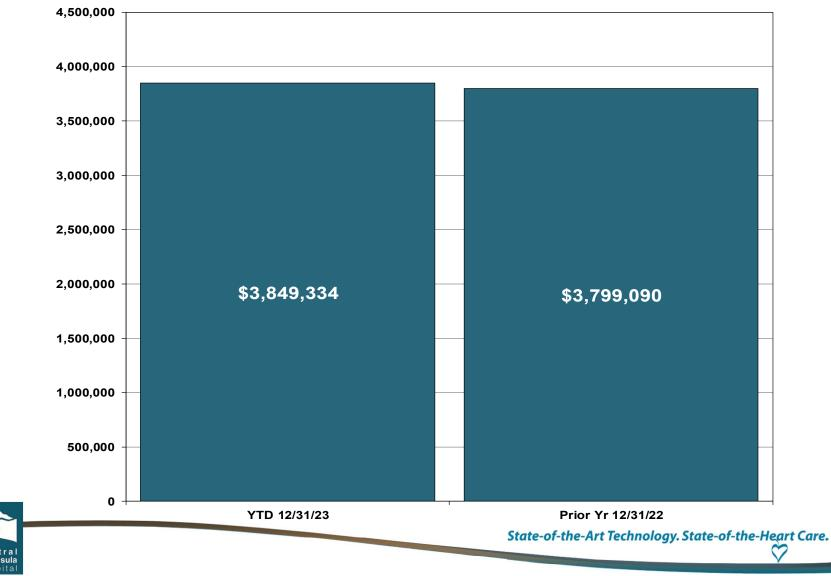





## **CPH Net Patient Revenue – FY2024**




## Uncompensated Care – FY2024 Charity Care (Community Benefits Program)



## Uncompensated Care – FY2024 Bad Debt

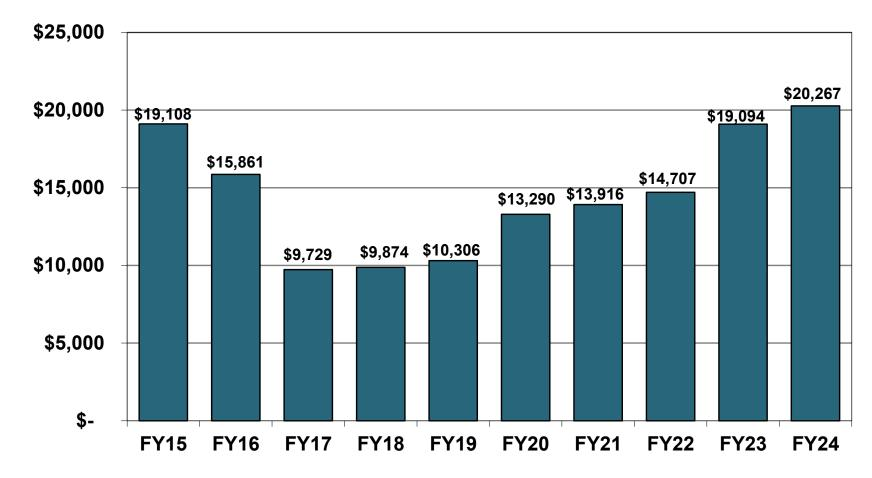


## Uncompensated Care – FY2024 Charity Care (Community Benefits Program) & Bad Debt Combined



## **Uncompensated Care Trend**

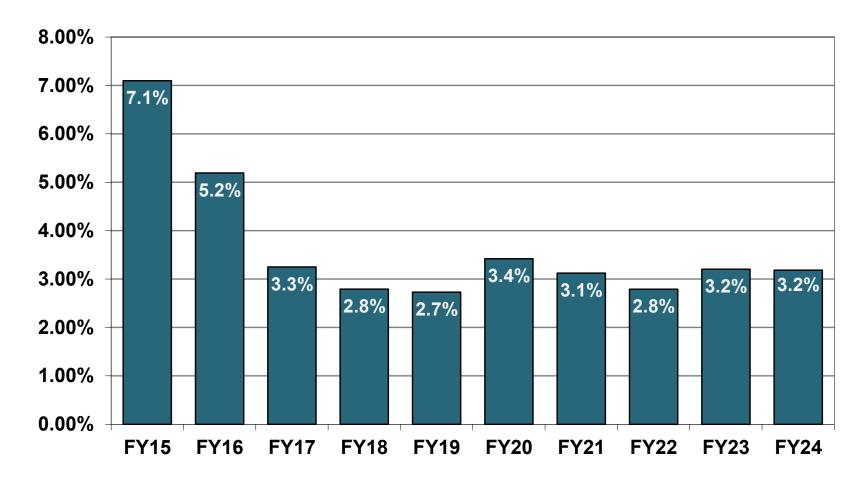
(Charity & Bad Debt, in thousands of Dollars)





## **Uncompensated Care Trend**

### (Charity & Bad Debt as Percentage of Gross Revenue)





## Charity Care (Community Benefits Program & Bad Debt - FY 2024

- \$10.1 Million in uncompensated care provided to community members YTD.
- Community Benefits Program Brochure and application available at the following website:


State-of-the-Art Technology. State-of-the-Heart Care.

– <u>https://www.cpgh.org/financial</u>

 Want to do a quick check to see if you qualify?

– <u>https://www.cpgh.org/check</u>





Cash & Cash Equivalents FY2024

Total of \$9.3 million transferred out of Operating Cash beyond normal business through 12/31/2023. This includes:

State-of-the-Art Technology. State-of-the-Heart Care.

• \$9.3 million in Net Cash Transfers to Plant Replacement Fund



## Transfers to Plant Replacement & Expansion Fund

- PREF account balance at 12/31/2023 = \$75,569,746
- CPH Days Operating Cash on Hand at 12/31/2023 = 80.06 days
- Amount transferred to PREF in FY24 as of 9/30/2023 = \$7,409,265
  - \$7,409,265 in September 2023 for quarter ending 6/30/23
  - \$1,909,402 in October 2023 for quarter ending 9/30/2023



## Statistical Review July 1 – Dec 31

FYTD24 - December 31, 2023 Statistical Overview					
	Actual		FYTD24 Budget	Prior FYTD23	
Acute Care Patient Days	5,568		5,459	5,586	
Births	202		161	163	
Serenity House Census Days	2,004		1,635	1,998	THEV
Total Hospital Outpatient Visits	91,800		92,126	88,683	GENCI
Surgery Cases	2,618		3,046	2,442	RVICES
Oncology/Infusion Units	19,087		18,313	18,760	
Emergency Room Visits	8,651		8,465	8,836	MAIN
Laboratory Total Billed Procedures	148,858		145,881	152,438	RANCE
Pathology Procedures	6,006		5,663	5,424	
Radiology Procedures	11,900		11,408	12,404	tral man
CT Scans	6,402		5,600	5,847	tral peninsu
MRI Procedures	2,434		2,278	2,226	spital
Mammography/Bone Density Procedures	2,824		2,175	2,255	
Pharmacy Doses Dispensed	1,740,650		1,475,962	1,435,257	
Physical Therapy Units	30,197		28,391	26,677	
Occupational Therapy Units	7,059		6,322	6,824	Contraction of the
Speech Therapy Units	4,807		4,362	3,581	
Family Practice Clinic Visits	5,803		8,844	5,469	/
Specialty Clinic Visits	18,210		19,955	17,169	
Specialty Clinic Surgical Cases	1,862		2,054	1,819	
Cath Lab Procedures	619		652	89	
Urgent Care Visits	3,697		3,406	3,304	



## **Expanding Access – Great Progress!**

### Completed

#### • Increased primary care:

- Physician Assistant (June 2023)
- Family Nurse Practitioner (December 2023)
- Additional Pediatrician (January 2024)
- Internal Medicine Physician (January 2024)
- Two Psychiatric Nurse Practitioners (December 2023 and February 2024)

#### Increased specialty care access:

- Orthopedic Surgeon (January 2024).
- Gastroenterologist (January 2024).
- Opened Diabetes Clinic (October 2023)
- Opened Mental Wellness Clinic (November 2023)
- Opened Gastroenterology Clinic (January 2024)
- Healthy lifestyle strategies:
- Community Health Fair (September 2023)
- Walk with a Doc Program (November 2023)





### **Expanding Access**



## Upcoming

#### • Recruitments (signed):

- ⊲ Two additional Neurologists (June– September 2024)

- ⊲ Internal Medicine Residents (June 2025)



# **QUESTIONS?**

