

CPGH, Inc. Quarterly Report

Prepared for

The Kenai Peninsula Borough Assembly and Administration

November 22, 2016

Presentation Items

-Finance Report

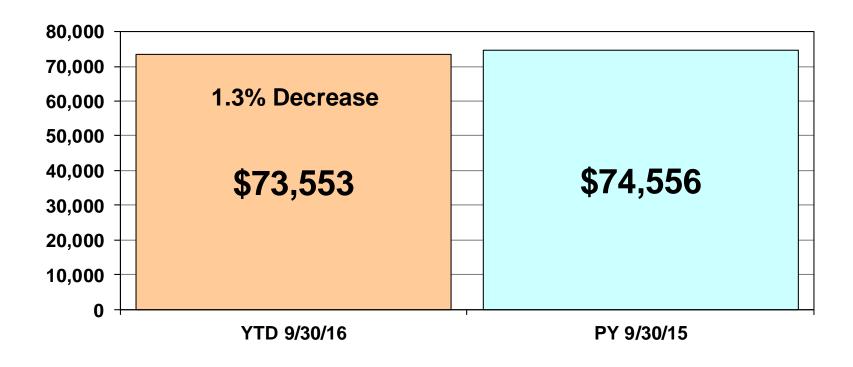
-2015 Hospital IP Pricing Comparison

-Medical Staff Update



Gross Patient Revenue – FY2016

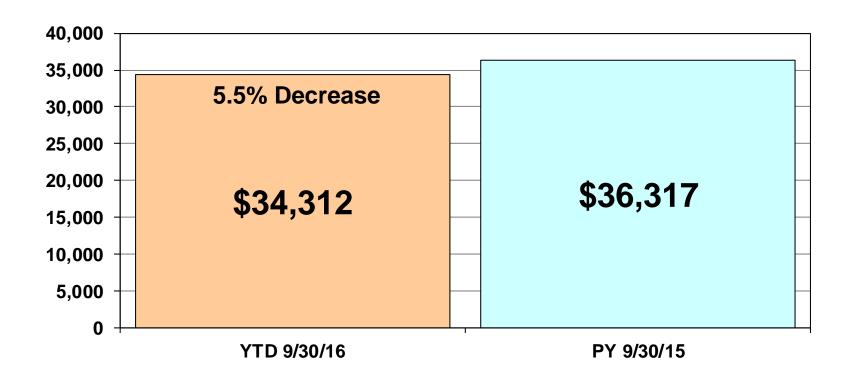
(in thousands)





Net Patient Revenue – FY2016

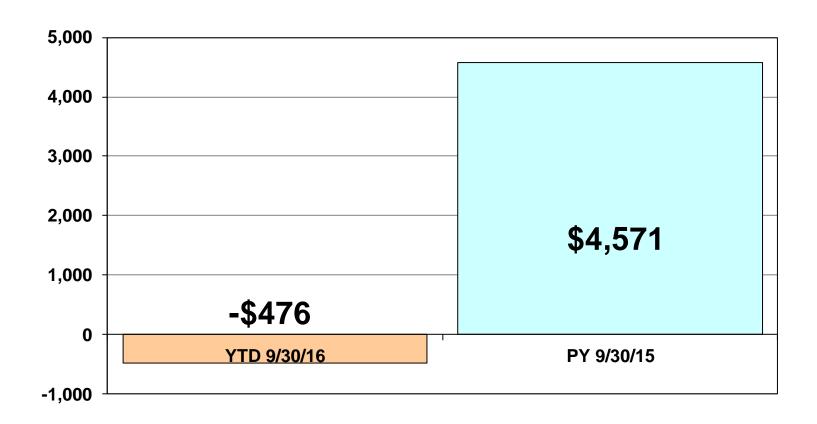
(in thousands)





Net Income – FY2016

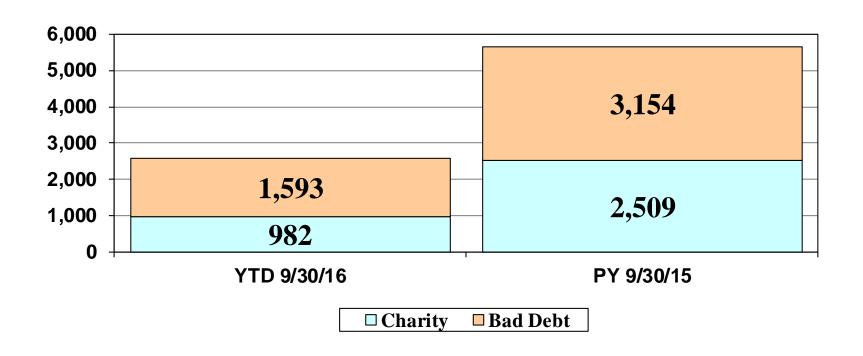
(in thousands)





Charity Care & Bad Debt FY2016

(in thousands)

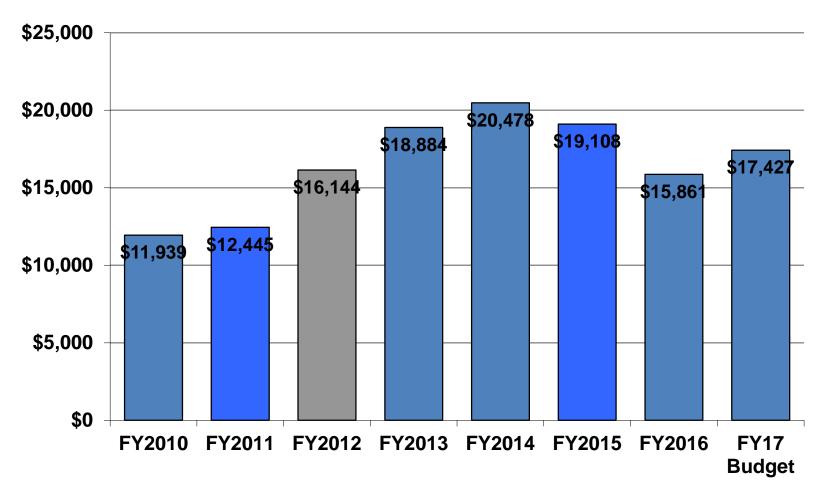


Community Benefit



Uncompensated Care Trend

(Charity & Bad Debt, in thousands)





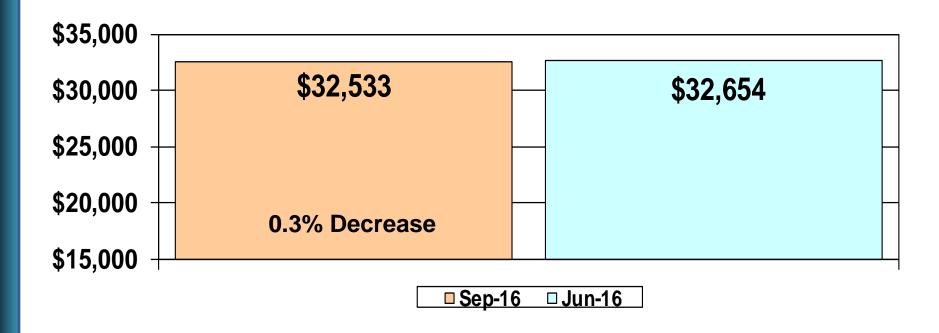
Charity Care & Bad Debt FY 2017

- \$2.6 Million in uncompensated care provided to community members
- Financial Assistance Program Brochure available at the following website
 - http://www.cpgh.org/workfiles/CPH%20Fi nancialAssistBrochure-12-10lr.pdf



Cash & CEs FY2016

(in thousands)



Note: Total of \$1M transferred out of Operating beyond normal business. This includes:

- \$0M in 2011 Refunding Bond Payments
- \$1.03M in 2014/15 Series Bond/Escrow Payments
- \$0M in Cash transfers to Plant Replacement



Transfers to Plant Replacement & Expansion Fund

 PREF Acct. Balance at 9/30/2016: \$31,166,519 (unobligated portion = \$21,343,633)

 Days Operating Cash on Hand at 9/30/2016 – 104.07 days

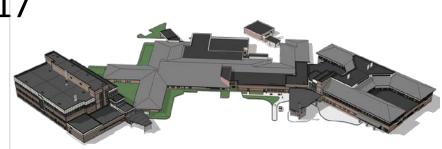
 Amount pending for transfer as of 9/30/16 – \$4,476,228



Obstetrics Catheterization Lab

(Phase VI)

- Design Services Bid
 - Out for Bid 11/1/2016
 - Pre-Proposal Conf 11/16/2016
 - Bids Due 12/7/2016
 - Construction Bids 8/2017
- Construction 2017
- Completion 2020
- Thank you for your support!





Medical Staff Update

Gray Allen, MD – Anesthesia

Christina Lacey, DPM – Surgical Podiatry

