

### CPGH, Inc. Quarterly Report

Prepared for

The Kenai Peninsula Borough Assembly and Administration February 14, 2017 Presentation Items

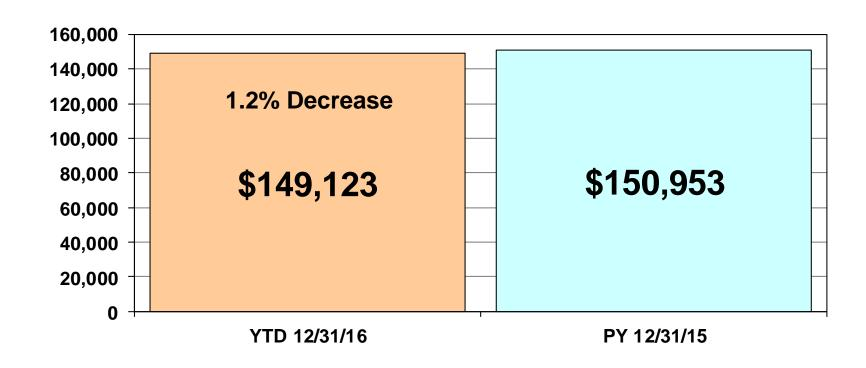
–Finance Report

-2015 Hospital IP Pricing Comparison



#### Gross Patient Revenue – FY2017

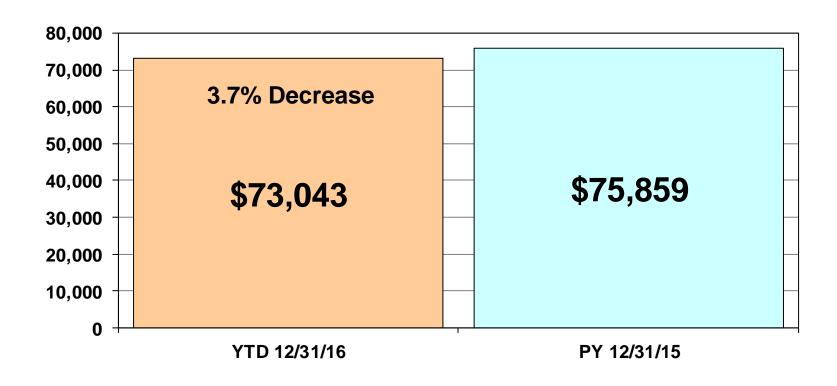
(in thousands)





#### Net Patient Revenue – FY2017

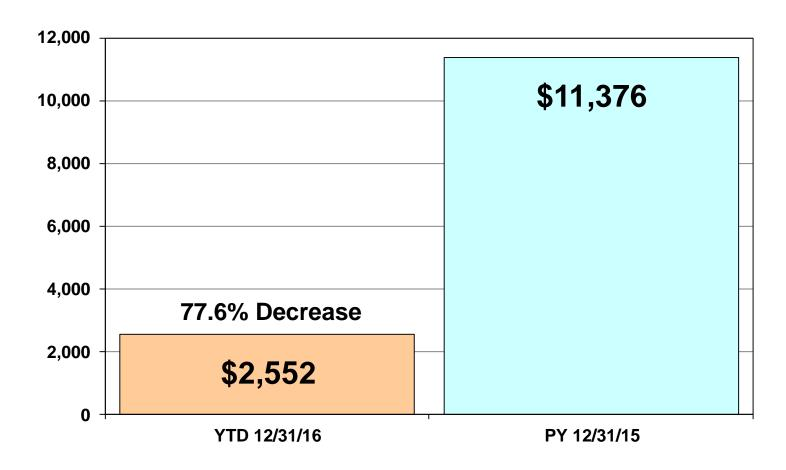
(in thousands)





#### Net Income – FY2017

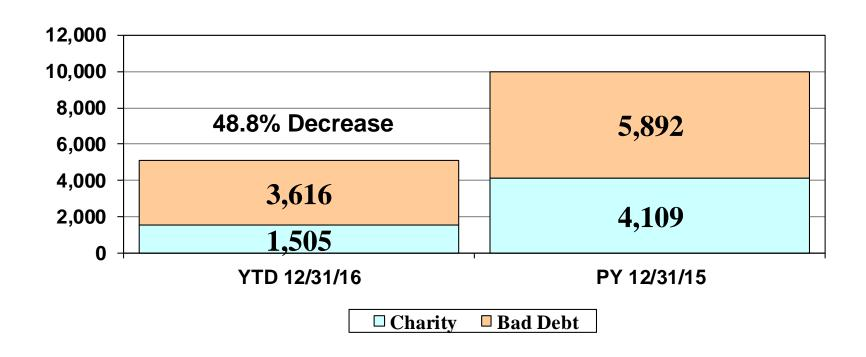
(in thousands)





## Charity Care & Bad Debt FY2017

(in thousands)

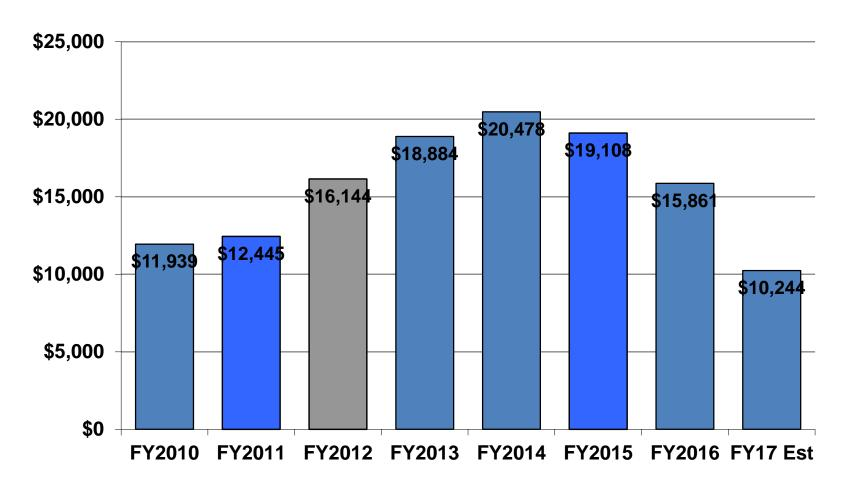


Community Benefit



#### **Uncompensated Care Trend**

(Charity & Bad Debt, in thousands)





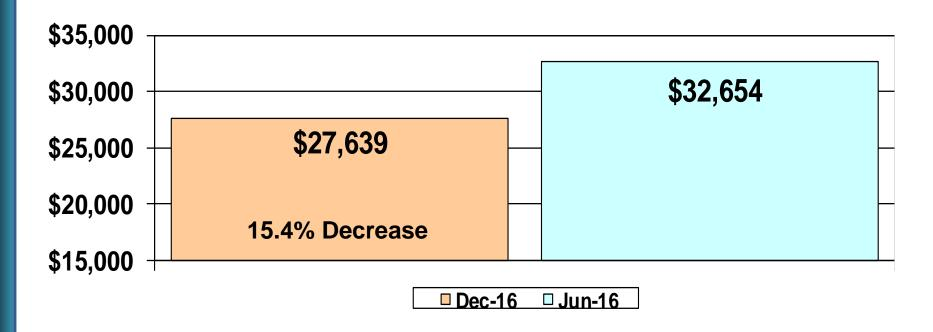
# Charity Care & Bad Debt FY 2017

- \$5.1 Million in uncompensated care provided to community members
- Financial Assistance Program Brochure available at the following website
  - http://www.cpgh.org/workfiles/CPH%20Fi nancialAssistBrochure-12-10lr.pdf



### Cash & CEs FY2017

(in thousands)



#### Note: Total of \$7.1M transferred out of Operating beyond normal business. This includes:

- \$0M in 2011 Refunding Bond Payments
- \$2.6M in 2014/15/16 Series Bond/Escrow Payments
- \$4.5M in Cash transfers to Plant Replacement



# Transfers to Plant Replacement & Expansion Fund

- PREF Acct. Balance at 12/31/2016: \$36,935,304 (unobligated portion = \$15,788,644)
- Days Operating Cash on Hand at 12/31/2016 –75.5 days
- Amount transferred as of 12/31/16 \$4,476,228
- Amount Pending transfer as of 12/31/16 \$0

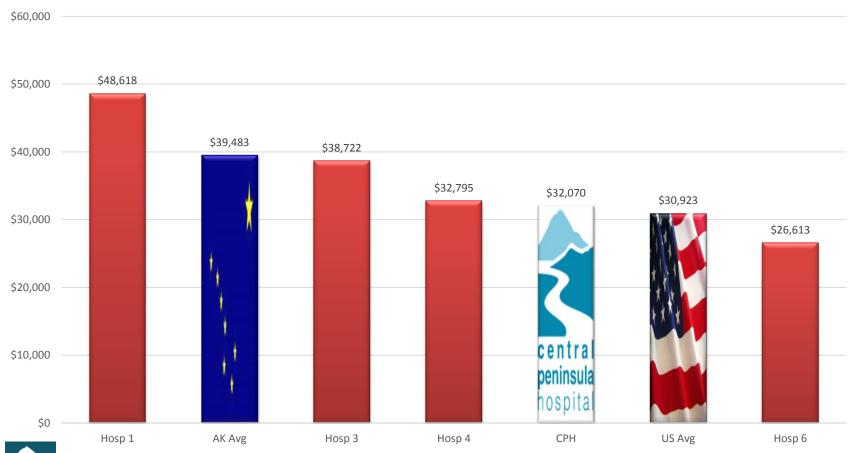


### Medicare Inpatient Charge Data

- 2014 Inpatient Charge Data
  - Hospital must have had 11 cases or more
  - These are charge prices not what Medicare paid
    - Avg Payment to CPH was 26% of charge price

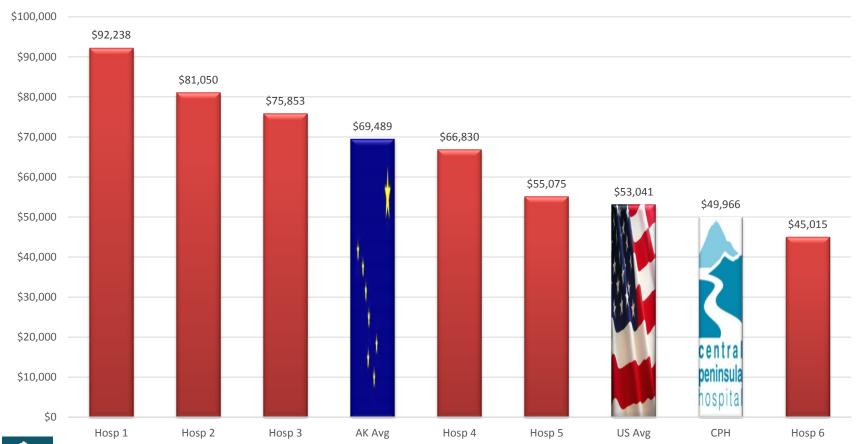


#### SEPTICEMIA W/O MV 96+ HOURS W/O MCC



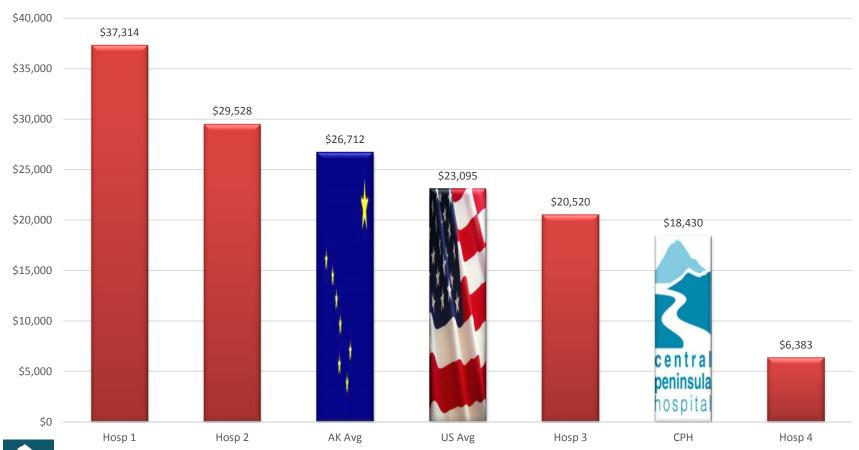


#### SEPTICEMIA W/O MV 96+ HOURS W MCC



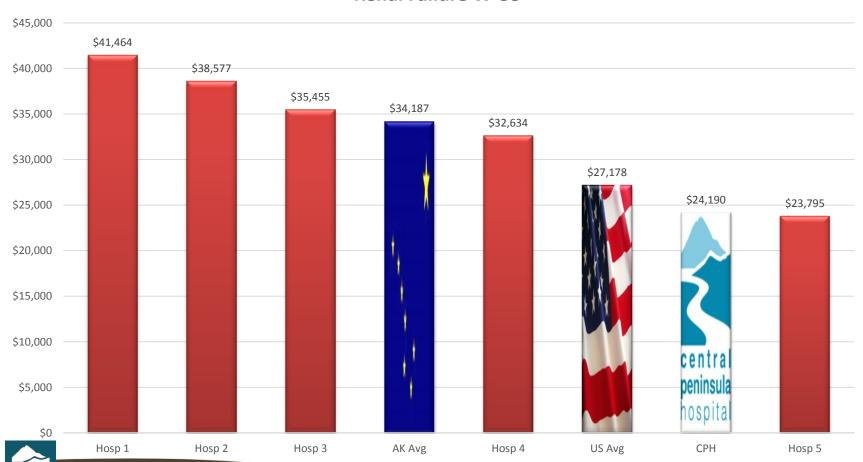


#### **Kidney & Urinary Tract Infections WO MCC**

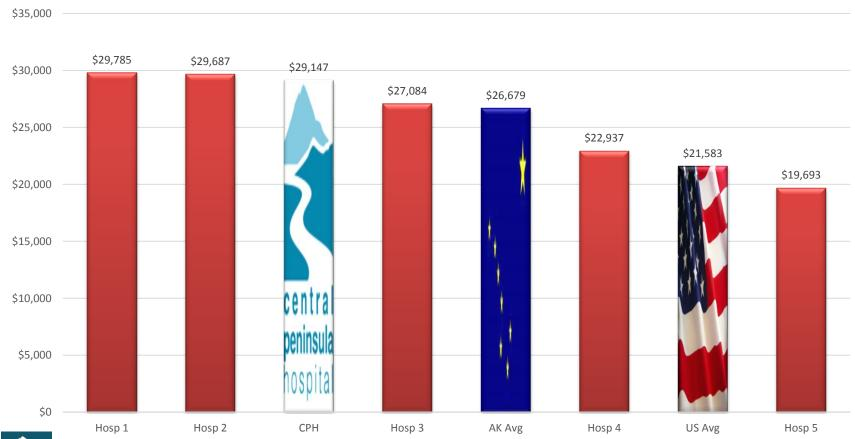




#### Renal Failure W CC

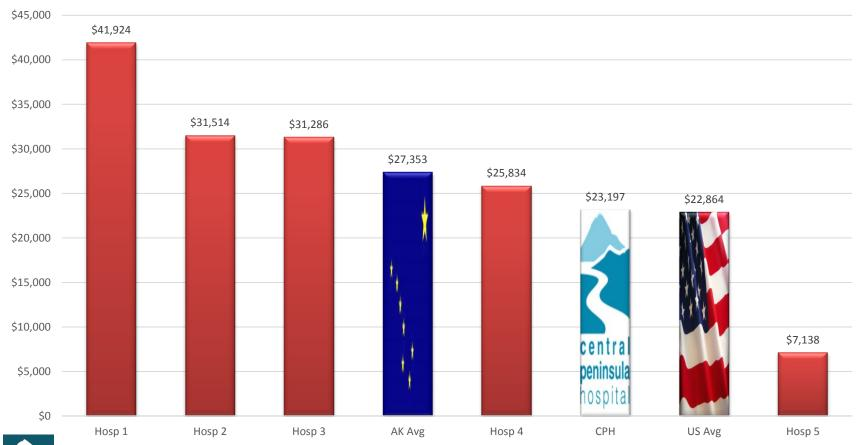


#### MISC DISORDERS OF NUTRITION W/O MCC





#### **CELLULITIS W/O MCC**



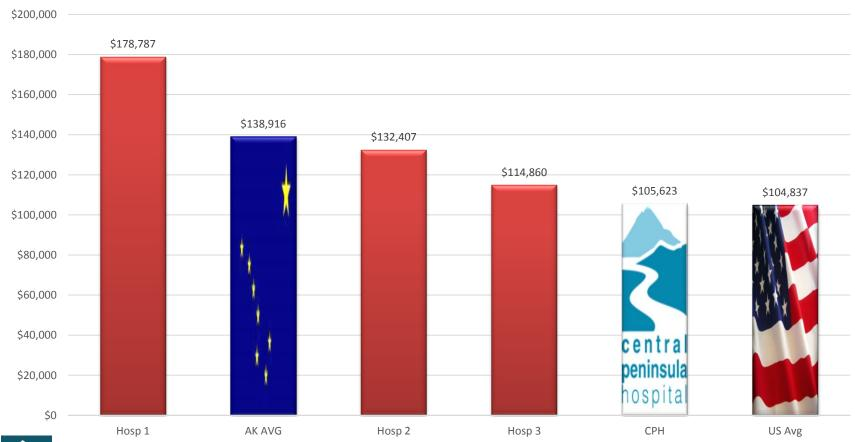


#### **Major Joint Replacement Lower Extremity WO MCC**

\$120,000 \$100,000 \$96,035 \$88,190 \$77,152 \$80,000 \$73,881 \$69,187 \$62,912 \$60,032 \$60,000 \$55,996 \$46,624 \$40,000 central \$20,000 CPH US Avg AK Avg Hosp 5 Hosp 1 Hosp 2 Hosp 3 Hosp 4 Hosp 6

State-of-the-Art Technology. State-of-the-Heart Care.

#### SPINAL FUSION EXCEPT CERVICAL W/O MCC



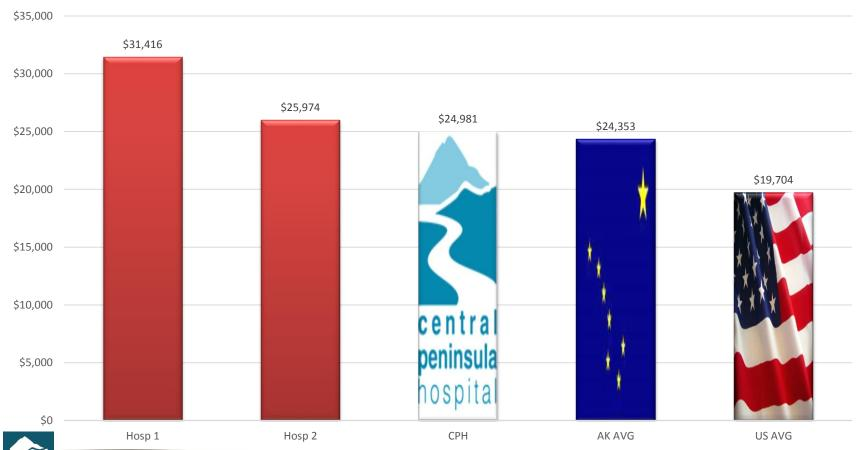


#### **ESOPHAGITIS, GASTROENT WO MCC**



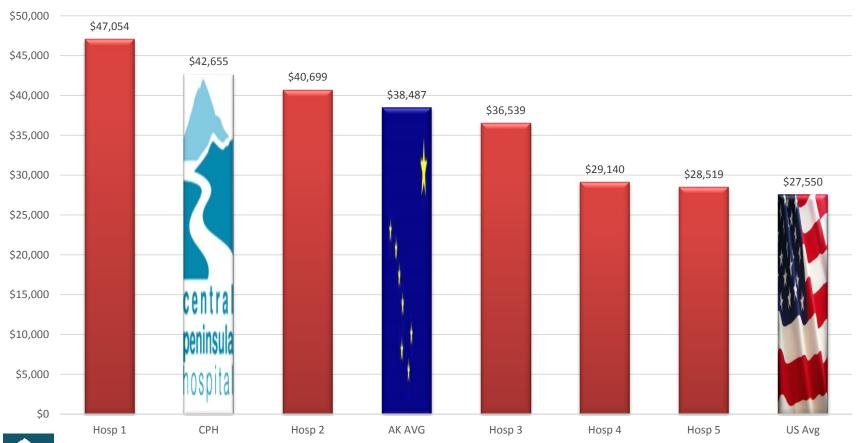


#### **HEART FAILURE & SHOCK W/O CC/MCC**



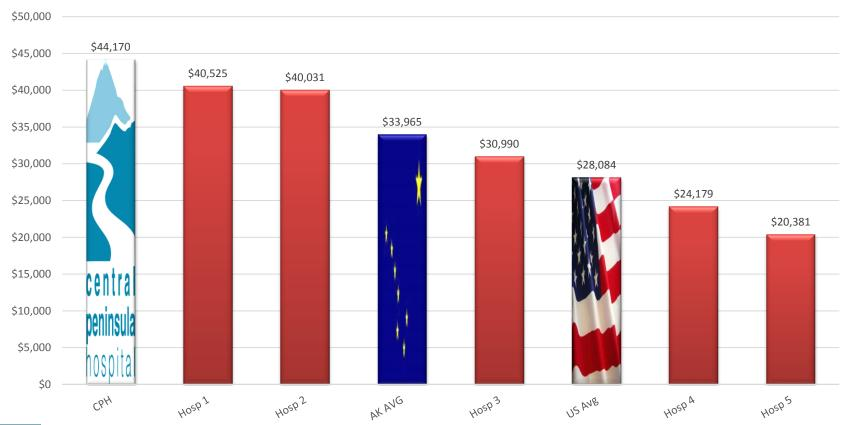


#### **HEART FAILURE & SHOCK W CC**



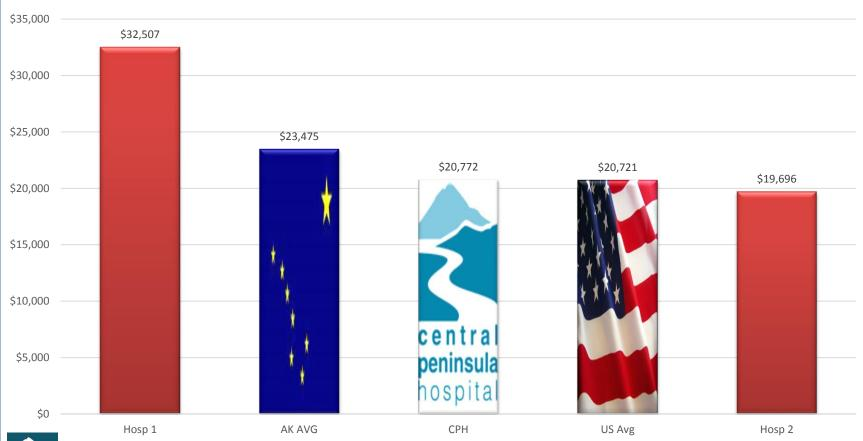


#### SIMPLE PNEUMONIA & PLEURISY W CC



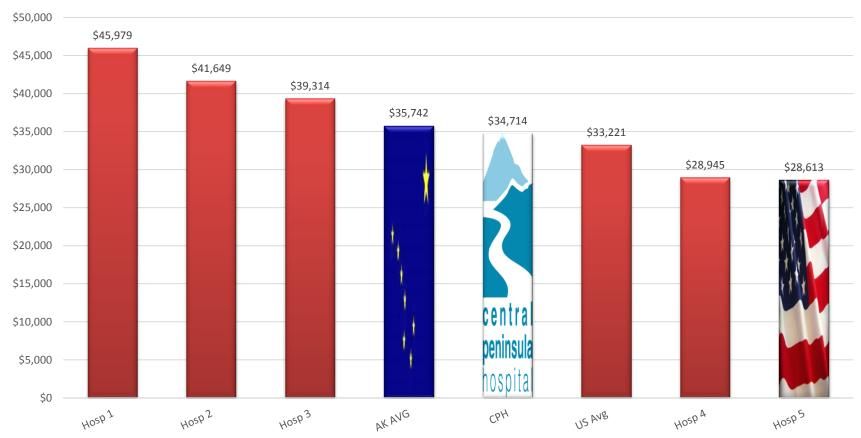


#### SIMPLE PNEUMONIA & PLEURISY W/O CC/MCC





#### **Chronic Obstructive Pulmonary Disease W MCC**





Thank you Assembly Member Brent Hibbert

### **QUESTIONS?**

