

CPGH, Inc. Quarterly Report

Prepared for The Kenai Peninsula Borough Assembly and Administration Feb 6, 2018

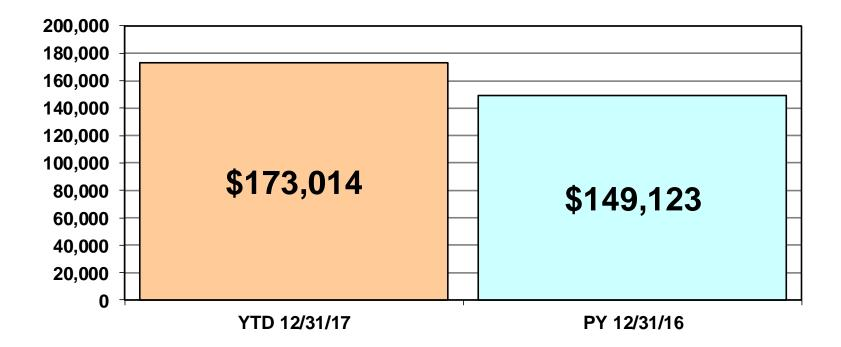
Presentation Items

-Finance Report (Unaudited-Draft)



Gross Patient Revenue – FY2018 (Est.)

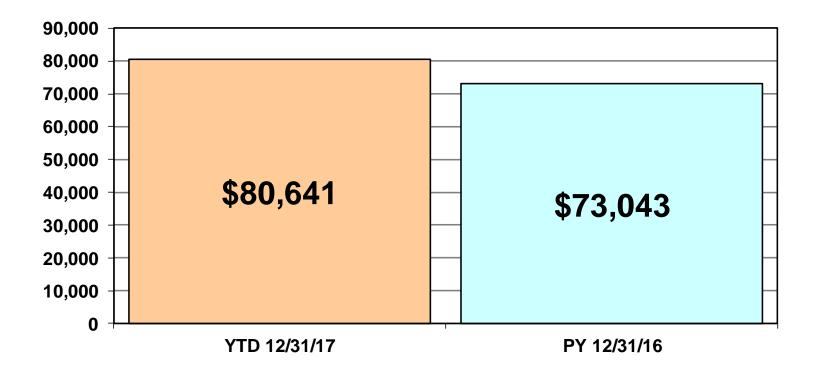
(in thousands)





Net Patient Revenue – FY2018 (Est.)

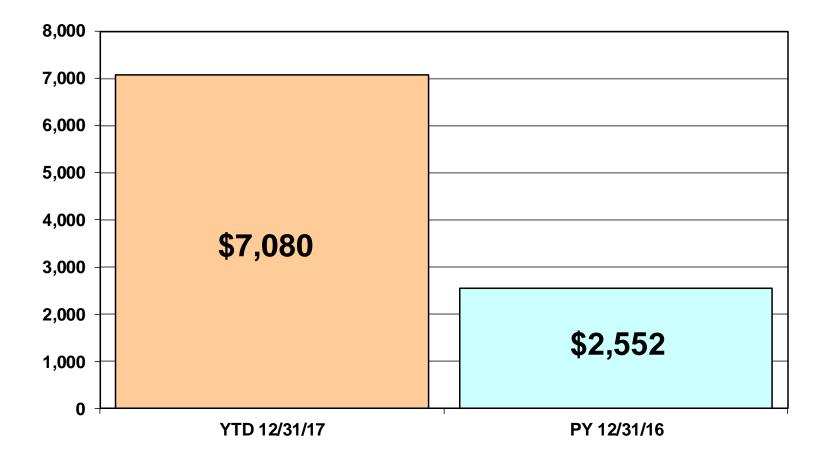
(in thousands)





Net Income – FY2018 (Est.)

(in thousands)






.

Charity Care & Bad Debt FY2018

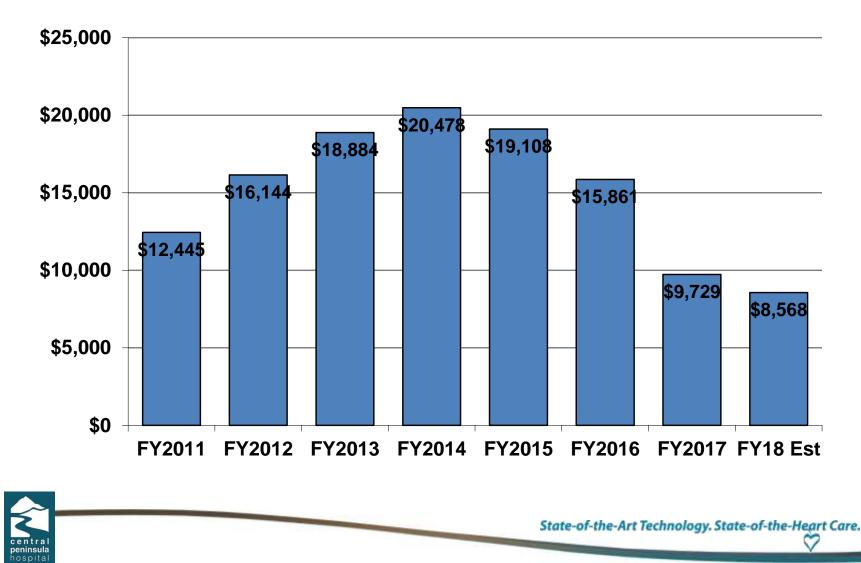
(in thousands)





Community Benefit

Uncompensated Care Trend (Charity & Bad Debt, in thousands)



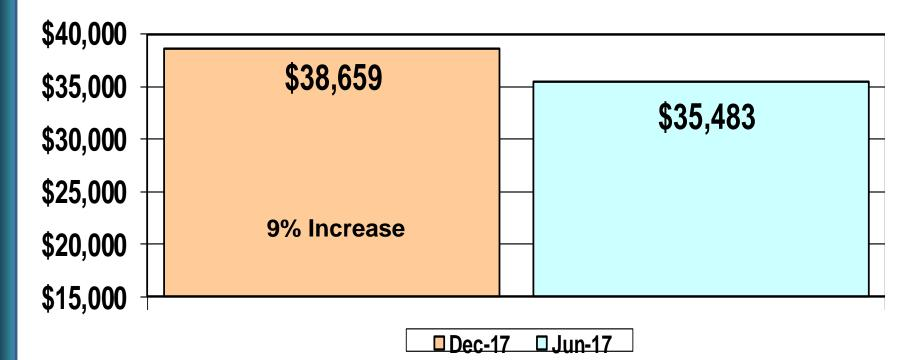
Charity Care & Bad Debt FY 2018

- \$4.28 Million in uncompensated care provided to community members YTD.
- Financial Assistance Program Brochure available at the following website
 - <u>http://www.cpgh.org/workfiles/CPH%20Fi</u>
 <u>nancialAssistBrochure-12-10lr.pdf</u>



Cash & Cash Equivalents FY2018

(in thousands)



central peninsula hospital

Transfers to Plant Replacement & Expansion Fund

- PREF Acct. Balance at 12/31/2017: \$29,071,792
- Days Operating Cash on Hand at 12/31/2017 103.56 days (estimate only—unaudited)
- Amount transferred as of 12/31/2017 \$7,861,472
- Amount Pending transfer as of 1/25/18 \$5,121,308



• Thank you Assembly Members

QUESTIONS?

