

## CPGH, Inc. Quarterly Report

#### Prepared for The Kenai Peninsula Borough Assembly and Administration August 7, 2018

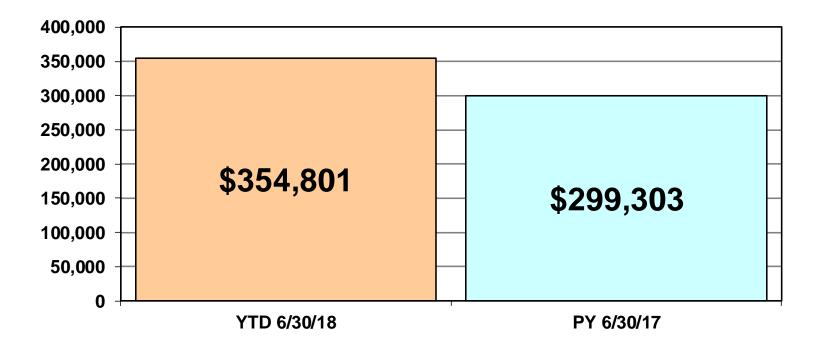
## Presentation Items

#### -Finance Report (Unaudited-Draft)



#### Gross Patient Revenue – FY2018 (Est.)

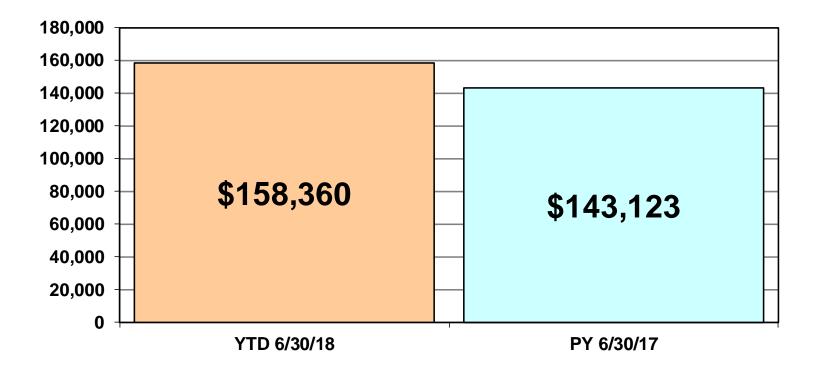
(in thousands)





#### Net Patient Revenue – FY2018 (Est.)

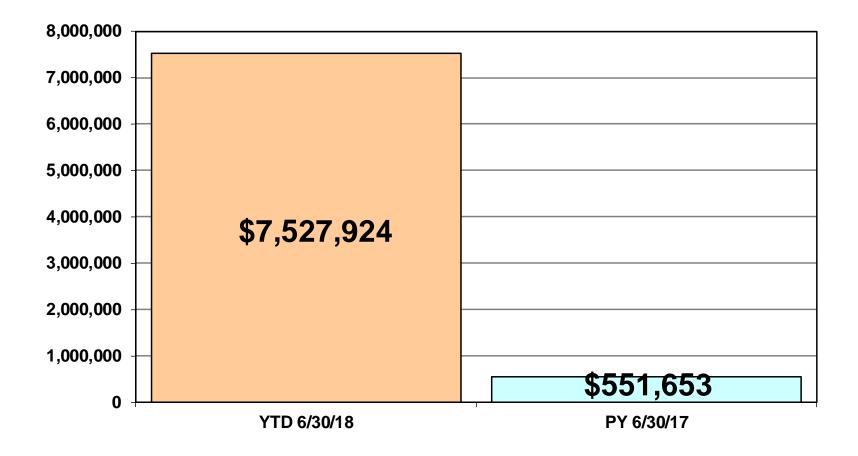
(in thousands)





#### Net Income – FY2018 (Est.)

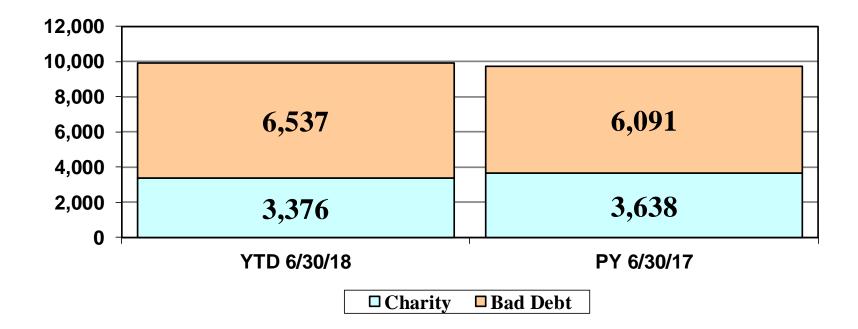
(in thousands)





#### Charity Care & Bad Debt FY2018

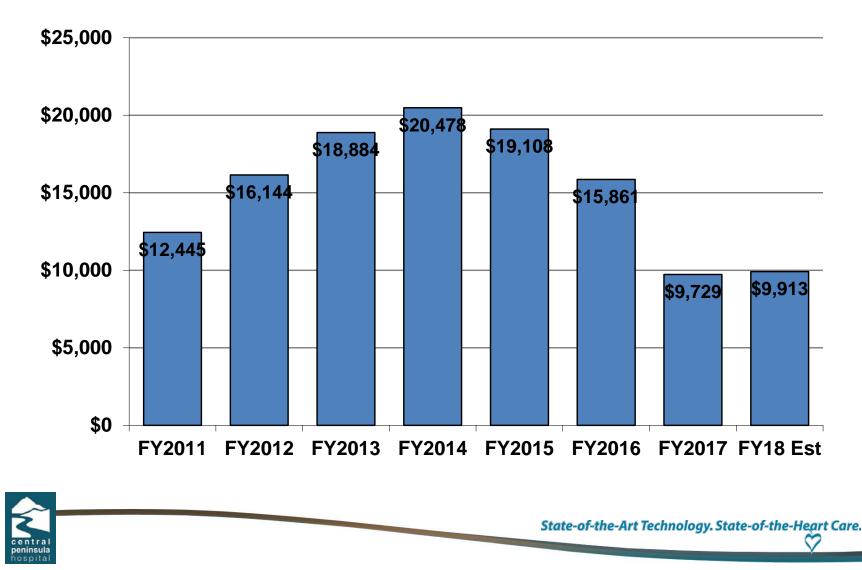
(in thousands)





Community Benefit

#### Uncompensated Care Trend (Charity & Bad Debt, in thousands)



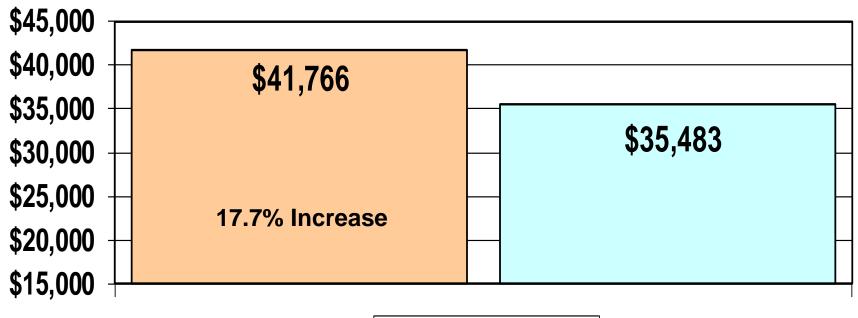
## Charity Care & Bad Debt FY 2018

- \$9.9 Million in uncompensated care provided to community members.
- Financial Assistance Program Brochure available at the following website
  - <u>http://www.cpgh.org/workfiles/CPH%20Fi</u>
    <u>nancialAssistBrochure-12-10lr.pdf</u>



### Cash & Cash Equivalents FY2018

(in thousands)



□ Jun-18 □ Jun-17

State-of-the-Art Technology. State-of-the-Heart Care.

Note: Total of \$21.62M transferred out of Operating beyond normal business. This includes:

- \$3.52M in 2011 Refunding Bond Payments (paid from plant replacement fund)
- \$5.12M in 2014/15/16/17 Series Bond/Escrow Payments
- \$12.98M in Cash transfers to Plant Replacement



## Transfers to Plant Replacement & Expansion Fund

- PREF Acct. Balance at 6/30/2018: \$30,734,881
- Days Operating Cash on Hand at 6/30/2018 105.53 days (estimate only—unaudited)
- Amount transferred as of 6/30/2018 \$12,982,780
- Est. Amt. Pending transfer as of 8/2/18 \$6,045,177



• Thank you Assembly Members

# **QUESTIONS?**

