

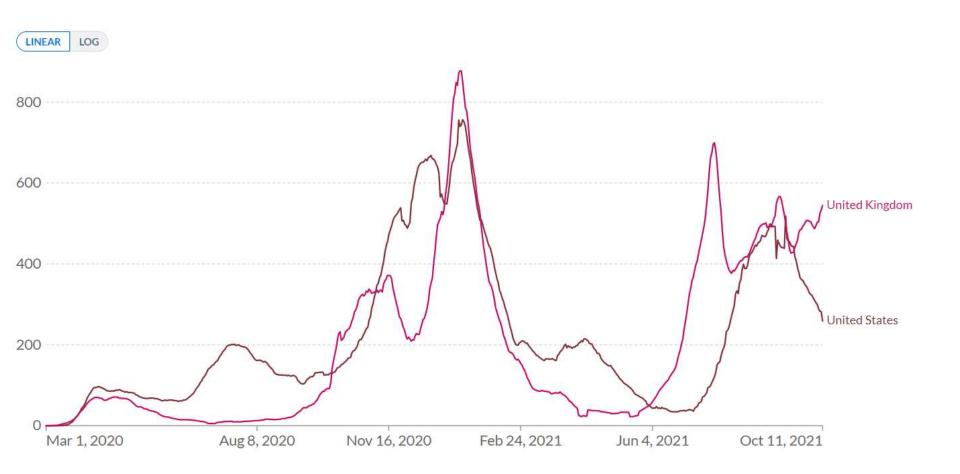
COVID-19 Update



Lorne Carroll, PHN III October 12, 2021



Daily New Confirmed COVID-19 Cases per 100M People October 11, 2021



State Trends October 11, 2021

	CASES DAILY AVG.	PER * 100,000	14-DAY CHANGE	HOSPITALIZED DAILY AVG.	PER 100,000	14-DAY CHANGE	DEATHS DAILY AVG.	PER 100,000	FULLY VACCINATED
United States	89,526	27	-24% 🚞	66,853	20	-20%	1,852.8	0.56	56%
Alaska >	881	120	-33% 🎽	193	26	-13%	2.4	0.33	51%
Wyoming >	451	78	-8% 🚞	220	38	+1%	6.4	1.11	4Z%
North Dakota >	588	77	+12% 🧰	261	34	+12%	3.1	0.41	45%
Montana >	744	70	-13% 🎞	487	46	+9%	8.1	0.76	49%
Guam >	116	69	-7% 📥				1.4	0.85	69%
West Virginia >	1,193	67	-28% 🟲	972	54	-9%	29.6	1.65	41%
Idaho ›	1,027	57	-18% 🧰	706	39	-1%	19.6	1.10	42%
Minnesota >	2,932	52	+29% 🗂	1,017	18	+17%	19.9	0.35	59%
Wisconsin >	2,861	49	-3% 💳	1,282	22	+4%	17.1	0.29	57%
Kentucky >	2,162	48	-34% 🟲	1,616	36	-29%	37.3	0.83	53%

COVID-19 Statewide Dashboard

October 12, 2021



Cases Dashboard Last Updated Oct 12, 2021 at 10:15 AM

COVID-19 Cases, Deaths, and Hospitalizations in Alaska



New Cases 464



Total Cases 119,546

Since March, 2020

Total Hospitalizations 2,561



Total Deaths 590

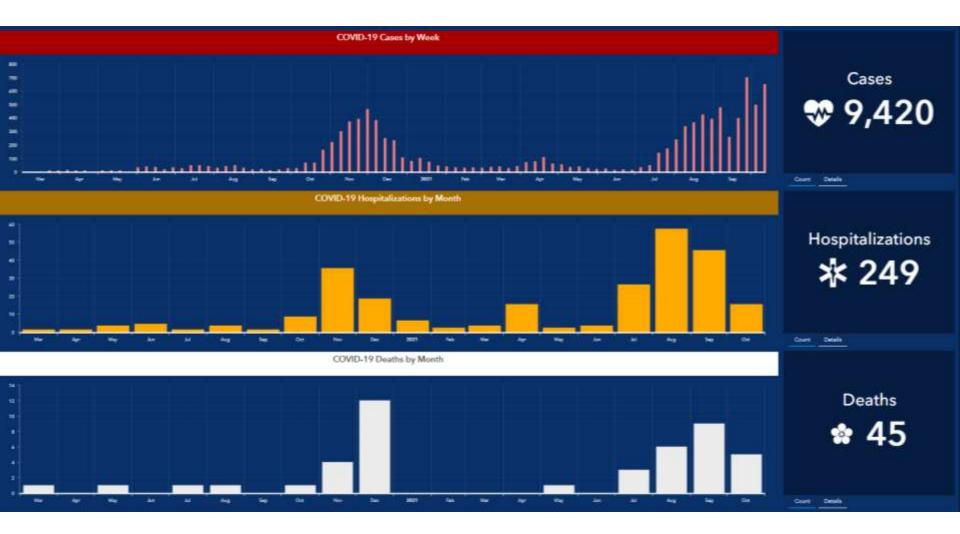
Statewide October 12, 2021



Kenai Peninsula Borough October 12, 2021



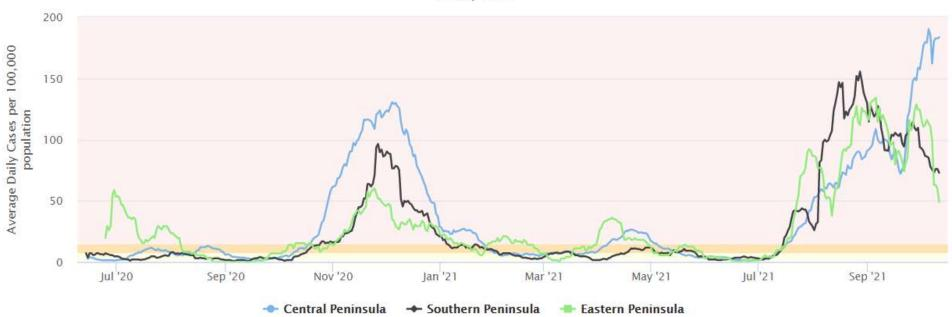
Cases, Deaths, and Hospitalizations October 12, 2021



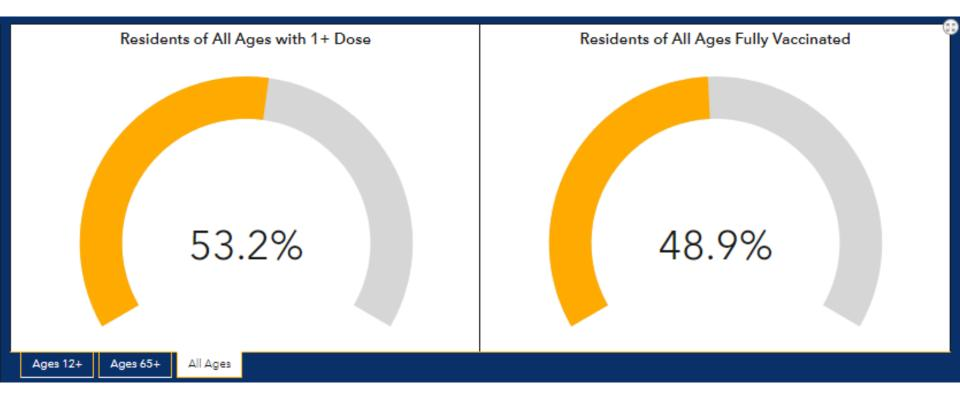
Southern Kenai Peninsula Cases October 11, 2021

Average Daily Cases per 100,000 population

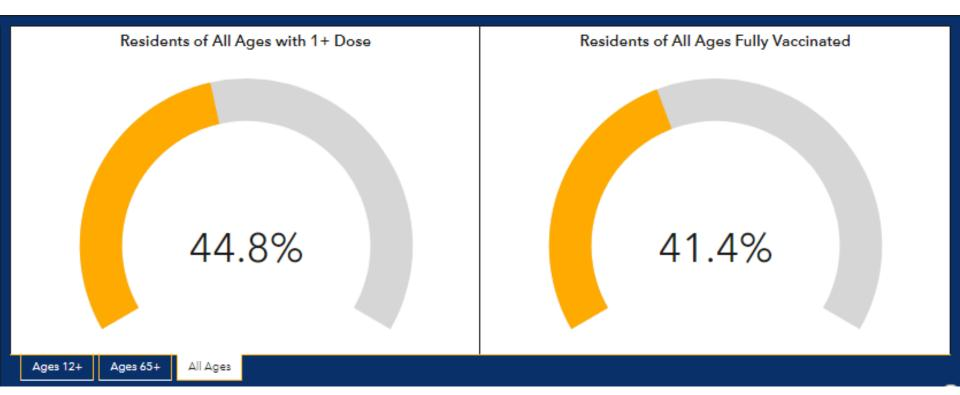
14-Day Trend



Statewide Vaccination



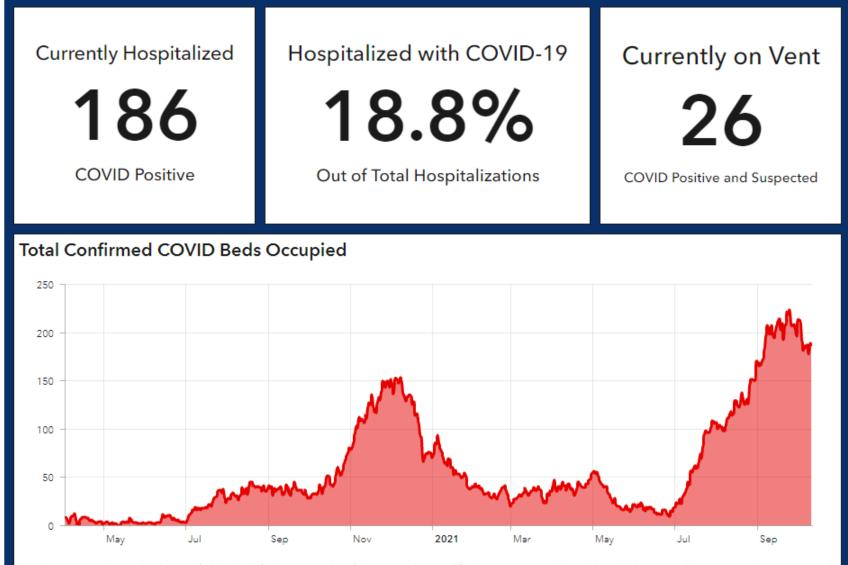
Kenai Peninsula Borough Vaccination



Southern Kenai Peninsula Vaccination

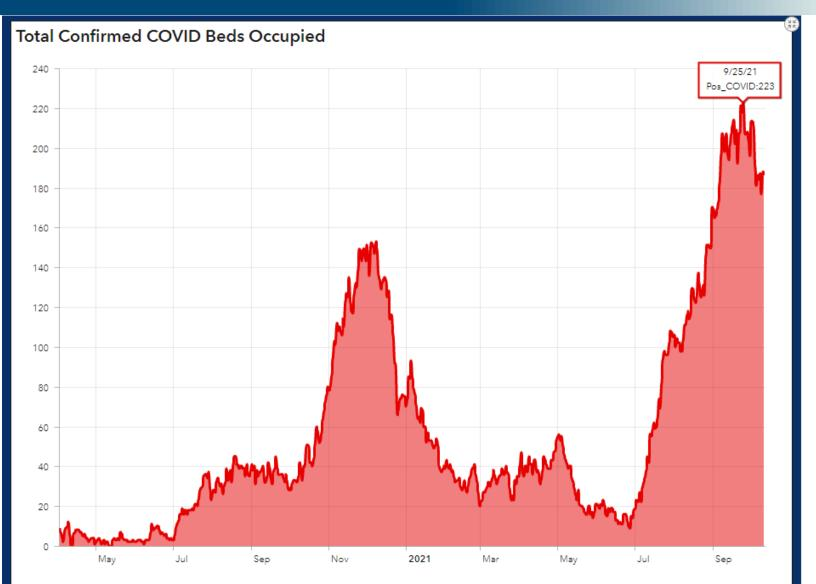
			Recipients	Percentage	Percentage
		Recipients	Fully	with 1+	Fully
	Population	with 1+ Doses	Vaccinated	Doses	Vaccinated
Homer Area	9114	6298	5843	69.1%	64.1%
Other South	3896	884	814	22.7%	20.9%
Anchor Point CDP	2123	984	914	46.3%	43.1%
Southern Kenai Peninsula	15133	8166	7571	54.0%	50.0%

Hospital Capacity



Based on most recently completed survey of Alaska health facilities, reported as of the previous day. Not all facilities may report results each day. Includes 13 Critical Access Hospitals (CAH), 8 General Acute Care Hospitals (GACH), 1 Long-Term Acute Care Hospital (LTACH), and 2 Psychiatric Hospitals. Military Hospitals are not reported. Reporting standards and frequency vary by facility type.

Hospital Capacity



Based on most recently completed survey of Alaska health facilities, reported as of the previous day. Not all facilities may report results each day. Includes 13 Critical Access Hospitals (CAH), 8 General Acute Care Hospitals (GACH), 1 Long-Term Acute Care Hospital (LTACH), and 2 Psychiatric Hospitals. Military Hospitals are not reported. Reporting standards and frequency vary by facility type.

Hospital Capacity

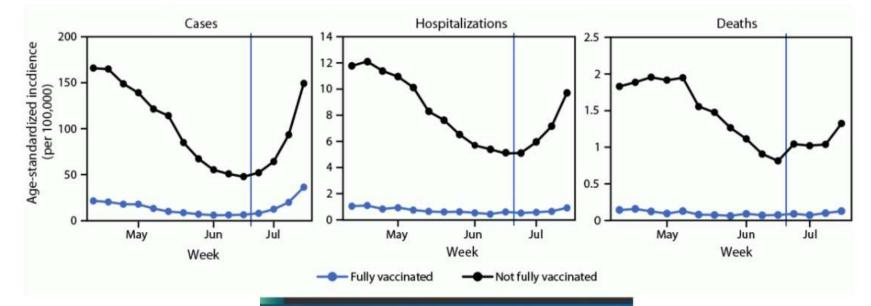
Hospital Status Dashboard Southcentral/Interior	Adult ICU	Adult Non-ICU Inpatient	Psych	Emergency Department		
Alaska Native Medical Center Gal ANMC to vesify bed availability before using an alternative transfer location. Do not only on this dashboard alone. Last Update: 10/12/2021, 10:22 AM Hospitel Services Phone Notes	Near Capacity	Near Capacity	Closed ED Psych divert	Closed ED Recovery		
Alaska Regional Hospital Let Opdate: 10/12/2021, 10:22 AM Hespital Services Phone Notes	Closed	Near Capacity	Closed ED Psych divert	Closed ED Recovery, Adult Med		
Providence Alaska Medical Center Last Update: 10/12/2021, 6:33 AM Hospital Services Phone Notes	Closed	Near Capacity	Closed ED Psych divert	Open		
Joint Base Elmendorf-Richardson Hospital Lest Update 10/11/2021, 10:55 PM Hospital Services Phone Notes	Near Capacity	Open	Open	Open		
Central Peninsula Hospital Las Upester 10/12/2021, 9:20 AM Hospital Services Phone Notes	Closed	Closed	N/A	N/A		
Fairbanks Memorial Hospital Last Update: 10/12/2021, 7:35 AM	Near Capacity	Closed	Closed Inpatient Psych Closed	N/A		
Mat-Su Regional Medical Center Let Vodete: 10/12/2021, 1:12 PM Hospital Services Phone Notes	Closed	Near Capacity	Open	N/A		
Southcentral/Marrier Southeast North and West SC/Interior CAH						

Vaccination

Community	Population	Recipients with 1+ Doses	Recipients Fully Vaccinated	with 1+	Percentage Fully Vaccinated
Homer Area	9114	6188	5754	67.9%	63.1%
Other South	3896	859	795	22.0%	20.4%
Anchor Point CDP	2123	974	892	45.9%	42.0%
SKP	15133	8021	7441	53.00%	<mark>49.20%</mark>

Cases, Hospitalizations, & Deaths, by Vaccination Status

FIGURE 2. Weekly trends in age-standardized incidence^{*} of COVID-19 cases, hospitalizations,[†] and deaths,[§] by vaccination status[¶] – 13 U.S. jurisdictions,^{**} April 4–July 17, 2021



After Delta became the most common variant," fully vaccinated people had reduced risk' of...



https://www.cdc.gov/mmwr/volumes/70/wr /mm7037e1.htm?s_cid=mm7037e1_w

Pregnancy Health Alert

This is an official

CDC HEALTH ADVISORY

Distributed via the CDC Health Alert Network

September 29, 2021, 12:00 PM ET

CDCHAN-00453

COVID-19 Vaccination for Pregnant People to Prevent Serious Illness, Deaths, and Adverse Pregnancy Outcomes from COVID-19

Summary

The Centers for Disease Control and Prevention (CDC) recommends urgent action to increase Coronavirus Disease 2019 (COVID-19) vaccination among people who are pregnant, recently pregnant (including those who are lactating), who are trying to become pregnant now, or who might become pregnant in the future. CDC strongly recommends COVID-19 vaccination either before or during pregnancy because the benefits of vaccination outweigh known or potential risks. As of September 27, 2021, more than 125,000 laboratory-confirmed COVID-19 cases have been reported in pregnant people, including more than 22,000 hospitalized cases and 161 deaths.¹ The highest number of COVID-19-related deaths in pregnant people (n=22) in a single month of the pandemic was reported in August 2021. Data from the COVID-19-Associated Hospitalization Surveillance Network (COVID-NET) in 2021 indicate that approximately 97% of pregnant people hospitalized (either for illness or for labor and delivery) with confirmed SARS-CoV-2 infection were unvaccinated.² In addition to the risks of severe illness and death for pregnant and recently pregnant people, there is an increased risk for adverse pregnancy and neonatal outcomes, including preterm birth and admission of their neonate(s) to an intensive care unit (ICU). Other